EXPECTATIONS



E18 VERTICAL LIFT SERIES




THE VERTICAL LIFT LANDSCAPE

WILL NEVER BETHESAME

ALL-NEW E18 VERTICAL LIFT SERIES

As the leader in access, JLG[®] is proud to introduce a vertical lift series unlike any other in the industry. With models for indoor or outdoor construction applications and general indoor-only maintenance, each machine weighs less than 2,000–lbs, comes with familiar controls and delivers what no competitor can offer: the durability, maneuverability, serviceability and productivity of the brand you know and trust.





JLG

E18MCL CONSTRUCTION

JLG

LIFT HOW & WHERE YOU WANT

With 2X more duty cycles over the leading competitor and drive-at-height capabilities, the E18 vertical lift series allows you to get more done in more places.

- + CONSTRUCTION & OUTDOOR WORK
- + MAINTENANCE & FINISH WORK
- + AIRPORTS
- + DATA CENTERS

•

- WEIGHT-SENSITIVE JOB SITES
- + WAREHOUSES & DISTRIBUTION CENTERS
- + STOCK PICKING (OPTIONAL PACKAGE)



THE RUGGED

E18MCL ••

CONSTRUCTION

Some people actually believe any vertical lift will do. More specifically, those who've never taken a close look at the E18MCL. Because when it comes to indoor or outdoor construction applications, this machine leaves the others in the dust while setting a whole new standard.



DESIGNED WITH The operator in mind

- Platform control box commonality with scissors for increased familiarity
- Enhanced ease of entry and exit from platform, with coiled control cable to keep area tidy
- Drive at extended height



SCISSOR STEERING

- Provides more precise operation with increased control through tight spaces and doorways
- Features non-marking tires for maximized traction on most types of flooring



LIGHTWEIGHT 8 Maneuverable

- Under 2,000–lb machine weight and 30–in width to fit in most freight elevators and allow for use on a variety of job sites and sensitive surfaces
- Zero turning radius with electric drive motors for peak efficiency



QUICK-CHANGE PLATFORMS

- Choose from 5 platform options to fit the job
- No tools necessary for changing



EASE OF SERVICEABILITY

• Toolless access to key components

 Increased parts commonality with scissors



GREATER DURABILITY

- Anodized aluminum mast with covers that reduce potential for debris to accumulate and hinder operation
- Simplified single cable and improved sheaves for optimized uptime

4





ENHANCED GROUND Control Panel

- Onboard Multi-Display Indicator provides
 real-time DTC codes and errors
- On-site troubleshooting with JLG Analyzer capability



LONGER-RUNNING BATTERIES

- 2X more duty cycles over leading competitor
- Located in base of the machine for increased stability



THE CONFIDENT

E18MML MAINTENANCE

Ease of navigation through tight spaces and doorways. Quick-change platforms. 2x more duty cycles over the leading competitor. We could go on and on about why E18MML makes general indoor-only maintenance smarter and more efficient than other vertical lifts. Actually, we will.

DESIGNED WITH Your tasks in mind

 Point & Go[®] steering with single-handed joystick control for easy navigation of busy work environments

• Enhanced ease of entry and exit from platform, with coiled control cable to keep area tidy

Drive at extended height



LIGHTWEIGHT 8 Maneuverable

Under 2,000–lb machine weight and 30–in width to fit in most freight elevators and allow for use on a variety of job sites and sensitive surfaces

• Zero turning radius with electric drive motors and caster wheels for peak efficiency



QUICK-CHANGE PLATFORMS

- Choose from 5 platform options to fit the job
- No tools necessary for changing



EASE OF SERVICEABILITY

• Toolless access to key components

 Increased parts commonality with scissors



GREATER DURABILITY

- Anodized aluminum mast with covers that reduce potential for debris to accumulate and hinder operation
- Simplified single cable and improved sheaves for optimized uptime







ENHANCED GROUND Control Panel

- Onboard Multi-Display Indicator provides
 real-time DTC codes and errors
- On-site troubleshooting with JLG Analyzer capability



LONGER-RUNNING BATTERIES

- 2X more duty cycles over leading competitor
- Located in base of the machine for increased stability



RISE & ACCESSORIZE

As with all JLG equipment, you can customize your E18 vertical lift exactly how you like it and your job site needs it. Would you have it any other way?

EXTENSION PLATFORM

Common for construction applications, available as front entry with saloon doors or drop bar

WORK TRAY PLATFORM

Common for maintenance applications, available as side entry with saloon doors or drop bar

NARROW PLATFORM

Offers easy access into ceiling tiles and tight spaces, available as front entry with drop bar

ALUMINUM TRAY PLATFORM

Deeper option for holding materials, available as side entry with saloon door

30 X 26-IN PLATFORM

As your go-to or a spare, this platform features front entry with drop bar

















TECH YEAH

The E18 vertical lift series is stacked with standard technology, including a Load Sensing System, Manual Descent, Dynamic Braking and many others. You can also take your machine to the next level by adding these or other optional features.



CLEANGUARD® LEAK CONTAINMENT SYSTEM

Blending in with the aesthetics of the machine, this environmentally friendly containment system features custom-fit trays to capture any potential leaks or drips, protecting delicate job site surfaces.



CLEARSKY SMART FLEET™

Set new benchmarks of productivity, growth and profitability with the industry's first true, two-way fleet management and communication platform.

WHY STOP THERE

Call us crazy but we think vertical lifts should be as versatile, productive and safe as any other equipment. A little style never hurts, either. That's why the all-new E18 series has even more up its sleeve to make things better for any operator or work environment.



FLASHING AMBER BEACONS

Visual prominence for increased operator and environment safety



AGM BATTERIES

Maximize uptime with enhanced serviceability and virtually maintenance-free AGM batteries



CRANE HOOK

Move your machine around the job site with ease with a crane via the optional crane hook



SB CHARGER 8 PHONE HOLSTER

Keep your mobile devices stored and charged right at your fingertips


STANDARD SPECIFICATIONS Dimension

Indoor

Platform Height Working Height Maximum Wind Speed Rating Platform Capacity Platform Extension Capacity Work Tray Capacity Drive Speed - Elevated Drive Speed - Lowered Inside Turning Radius Tire Size - Front/Rear Machine Dimensions (LxWxH) Machine Weight

18-ft / 5.49-m 24-ft / 7.32-m 28 mph / 12.5 m/s 400-lb / 181-kg 250-lb / 131-kg 0.5 mph / .8 km/h

2.5 mph / 4 km/h Zero 8-in Solid / 10 x 3-in Non 57.6 x 30 x 78-in / 1.46 x . 1,950-lb / 885-kg








BUMPERS

Help protect against damage to the machine and surrounding structures when maneuvering in tight spaces



STOCK PICKER PACKAGE

Includes standard 28 x 29.5-in fold-down work tray platform with side entry, saloon doors with gate alarm and dual amber beacons



E18MCL

| | ľ |
|---------------|---|
| | |
| | |
| | |
| | |
| | |
| | |
| | |
| | |
| | |
| | |
| | |
| | |
| | |
| | |
| Maultina | |
| n-Marking | |
| | |
| 66 x 1.98-m | |
| 00 X 1.90-III | |
| | |
| | |
| | |
| | |

Outdoor 13-ft / 3.96-m 19-ft / 5.79-m 28 mph / 12.5 m/s 400-lb / 181-kg 250-lb / 131-kg

0.5 mph / .8 km/h 2.5 mph / 4 km/h Zero 8-in Solid / 10 x 3-in Non-Marking 1,950-lb / 885-kg

E18MML Indoor

18-ft / 5.49-m 24-ft / 7.32-m 0 mph / 0 m/s 400-lb / 181-kg 100-lb / 45-kg

0.5 mph / .8 km/h 2.5 mph / 4 km/h Zero 8-in Caster / 10 x 3-in Non-Marking 57.6 x 30 x 78-in / 1.46 x .66 x 1.98-m 59.5 x 30 x 78-in / 1.51 x .66 x 1.98-m 1,950-lb / 885-kg

We provide coverage for one (1) full year, and cover all specified major structural components for five (5) years. Due to continuous product improvements, we reserve the right to make specification and/or equipment changes without prior notification. These machines meet or exceed applicable ANSI and CSA requirements based on machine configuration as originally manufactured for intended applications. Please reference the serial number plate for additional information.

THE E18 VERTICAL LIFT SERIES

UNLIKE ANYTHING ELSE

Part No. 3132152

/ERTICALLIFTS.JLG.COM